

# LTBRZ3-C-W-EL-PV-DC | DATASHEET

# LED bar light with integrated driving electronics, 300 mm length, continuous, white 6500 K, 35°x15° lens, with vertical polarizing sheet, with daisy-chain

### **KEY ADVANTAGES**

Integrated constant current driving electronics

Daisy-chain option Easily connect up to 6 lights together.

295x25 mm active area. Available in red, white, green blue and Infrared

5-pin M12 connector

Wide selection

Compact lightweight design with reduced thickness (33 mm)

**The LTBRZ3 series** consists of high intensity LED bar lights with integrated constant current driving electronics that can be used in a wide variety of general purpose machine vision applications both as front lights or as backlights.

# SPECIFICATIONS

#### **Lighting specifications**

ROHS CE

<b>o o .</b>		
Illumination area width	(mm)	295
Illumination area height	(mm)	25
Emission angle	(°)	30x15 elliptical
Number of LEDs		12
Light color, peak wavelength		white, 6500 K
Spectral FWHM	(nm)	-
Illuminance <sup>1</sup>	(klux)	n.a.
Irradiance <sup>1</sup>	(W/m <sup>2</sup> )	-
Diffuser		yes
Polarization film		vertical

#### **Electrical specifications**

Supply voltage <sup>2</sup>	(V)	24
Peak power consumption	(W)	18
Operating mode		Continuous
Daisy chain		yes
Max continuous current	(A)	0.750
Max pulse current	(A)	-
Minimum Ton	(µs)	1000
Maximum Ton	(ms)	-
Max duty cycle	(%)	100
Input connector		M12, 5 pins, male
Output connector		M12, 5 pins, female
Cables <sup>3</sup>		CBLT014, CBLT015, CBLT016, CBLT017, CBLT018

#### **Mechanical specifications**

Width	(mm)	307
Height	(mm)	66
Thickness	(mm)	33
Mass	(g)	400
Clamping system		4x M5 threaded holes

Environment

Linvironment		
Operating temperature	(°C)	0-40
Storage temperature	(°C)	0-50
Operating relative humidity	(%)	20-85, non condensing
IP rating		IP40
Installation		Indoor use only

#### Eye safety

Risk group (CEI EN 62471:2010)

Risk group 1

<sup>1</sup> Measured at 200 mm for models with lenses. Measured at emitting surface for backlight models.

<sup>2</sup> Tolerance  $\pm$  5 %

<sup>3</sup> Not included. Must be ordered separately

# **COMPATIBLE PRODUCTS**

#### Full list of compatible products available here.

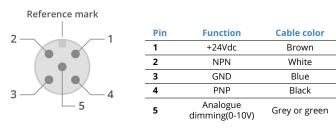


A wide selection of innovative machine vision components.

All product specifications and data are subject to change without notice to improve reliability, functionality, design or other. Photos and pictures are for illustration purposes only. Data are reported by design, actual lens performance may vary due to manufacturing tolerances.

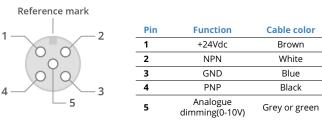


# **INPUT CONNECTOR PINOUT**



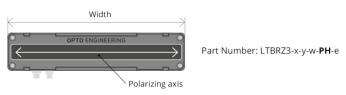
Device side

### **OUTPUT CONNECTOR PINOUT**

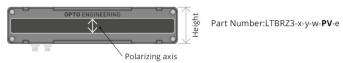


Device side

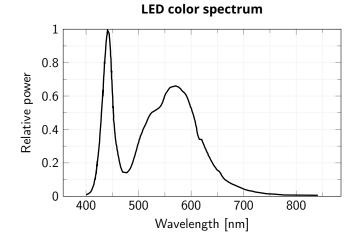
## **OPTIONAL POLARIZING SHEETS**



PV with vertical linear polarizer. Polarizing axis parallel to the active area height.



PH with horizontal linear polarizer. Polarizing axis parallel to the active area width.



All product specifications and data are subject to change without notice to improve reliability, functionality, design or other. Photos and pictures are for illustration purposes only. Data are reported by design, actual lens performance may vary due to manufacturing tolerances.